

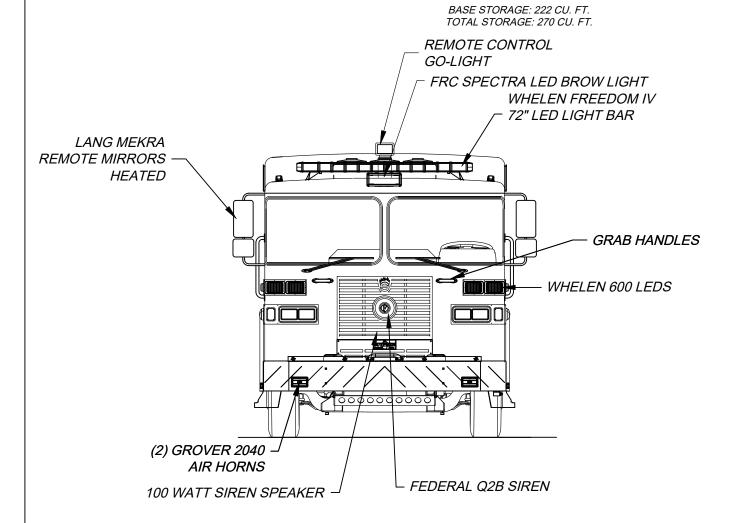
LEFT SIDE COMPARTMENTATION							
COMPT	COMPT DOORS INSIDE DIME		ENSIONS DOOR OPENING DIMENSIONS				
L1	ROLL-UP	40"W X 66"H X 26"D	37 1/2"W X 56 1/2"H	37.4 CU. FT.			
L2	ROLL-UP	59"W X 31 1/2"H X 26"D	56 1/4"W X 27"H	28.4 CU. FT.			
L3	ROLL-UP	51 1/2"W X 66"H X 26"D	48 3/4"W X 56 1/2"H	47.4 CU. FT.			
L4/L5	LIFT-UP	82"W X 13.5"H X 19"D	75"W X 9.5"H	24 CU. FT.			

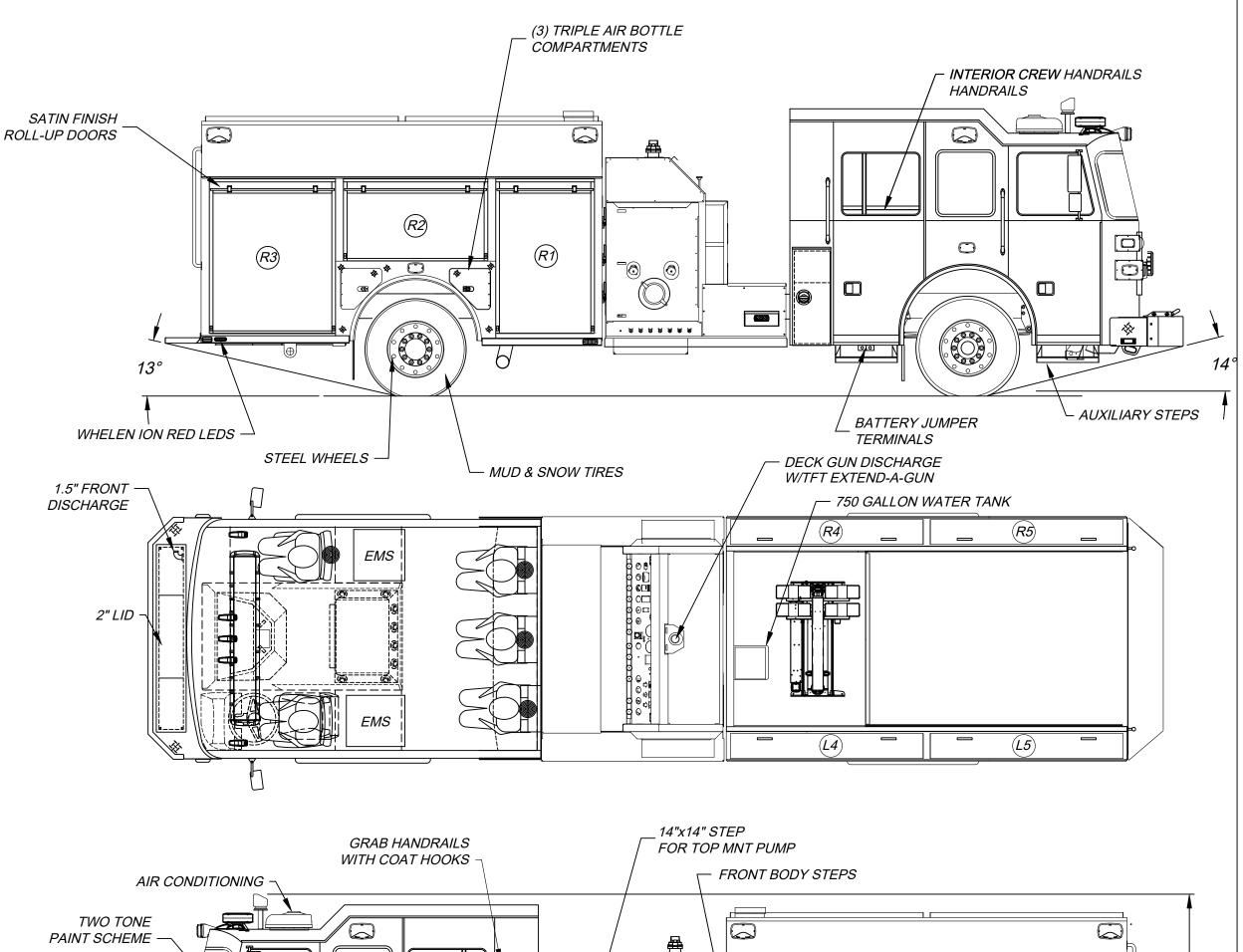
	RIGHT SIDE COMPARTMENTATION						
COMPT	DOORS	INSIDE DIMENSIONS	DOOR OPENING DIMENSIONS	VOLUME			
R1	ROLL-UP	40"W X 66"H X 26"D	37 1/2"W X 56 1/2"H	28.5 CU. FT.	11" DEEP, UPPER		
R2	ROLL-UP	59"W X 31 1/2"H X 11"D	56 1/4"W X 27"H	13.7 CU. FT.			
R3	ROLL-UP	51 1/2"W X 66"H X 26"D	48 3/4"W X 56 1/2"H	36 CU. FT.	11" DEEP, UPPER		
L4/L5	LIFT-UP	82"W X 13.5"H X 19"D	75"W X 9.5"H	24 CU. FT.			

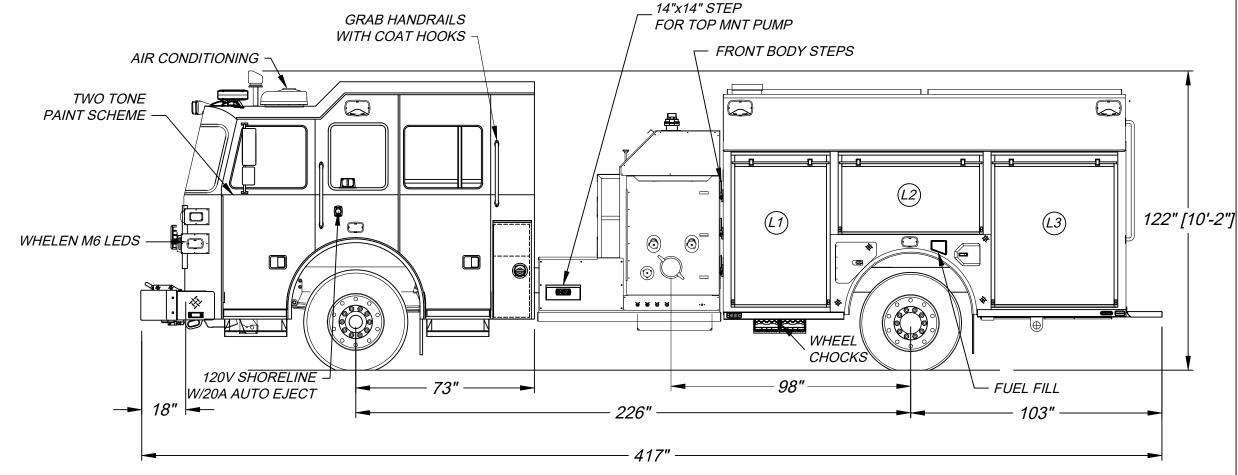
 REAR STEP COMPARTMENT

 COMPT
 DOORS
 INSIDE DIMENSIONS
 DOOR OPENING DIMENSIONS
 VOLUME

 A1
 ROLL-UP
 39 1/2"W X 44"H X 31"D
 36 3/4"W X 34 1/4"H
 31.2 CU. FT.







DRAWN BY:

6/26/19

MFG. FACILITY:

SPRINGFIELD

V.HUBBARD

DIMENSIONS SHOWN ON THIS DRAWING ARE APPROXIMATE AND ARE SUBJECT TO MINOR	CUSTOMER APPROVAL		REVISED TO MATCH REV E OF SHOP ORDER	JNH	5/7/2020	
DEVIATIONS DURING CONSTRUCTION.		— с	REVISED TO MATCH SHOP ORDER	JNH	3/6/2020	
IN THE EVENT OF A DISCREPANCY BETWEEN THE	NAME:					
SUTPHEN SPECIFICATIONS AND DRAWING, THE SUTPHEN SPECIFICATIONS SHALL PREVAIL.	TITLE:	A	CHANGES PER PRE-CON MEETING WITH THE CUSTOMER.	VPH	6/26/19	
DRAWING IS FOR REFERENCE ONLY. SOME ITEMS	DATE:	REV	DESCRIPTION	BY	DATE	
PROPOSED MAY NOT BE SHOWN OR NOTED.	DATE.		THIS PRINT IS PROVIDED ON A RESTRICTED BASIS AND IS NOT TO BE USED IN ANY WAY DETRIMENTAL TO THE INTEREST OF SUTPHEN CORPORATION.			

EASTLAKE FIRE DEPARTMENT
35150 LAKESHORE BLVD, EASTLAKE OH

PROGRAM 1 CUSTOM PUMPER

1: HS-6553 / 6554